



# burkert









A rotork Brand

Fine Controls have been supplying process controls & instrumentation equipment since 1994, & now serves an ever expanding customer base, both in the UK & globally.

We offer a full range of valve & instrumentation products & services, with our product rangerepresenting leading technologies & brands:

**Flow:** Flow Meters & Transmitters, Flow Switches, Flow Control Valves & Batch Control Systems

**Temperature:** Temperature Probes & Thermowells, Temperature ransmitters, Temperature Regulators & Temperature Displays

Level: Level Transmitters & Switches

**Pressure:** Pressure Gauges & Transmitters, Precision & High Pressure Regulators & I-P Converters, Volume boosters.

**Precision Pneumatics:** Pressure Regulators, I-P Converters, Volume Boosters, Vacuum Regulators

**Valves:** Solenoid & Pneumatic Valves, Control Valves & Positioners, Actuated Ball, Globe or Diaphragm Valves & Isolation Valves

**Services:** Repair, Calibration, Panel Build, System Design & Commissioning



# A rotorik Brand



# Honeywell



Baumer Group









Fine Controls (UK) LTD, Bassendale Road, Croft Business Park, Bromborough, Wirral, CH62 3QL UK Tel: 0151 343 9966 Email: sales@finecontrols.com

**Echomax XPS and XCT** 

Overview



Echomax<sup>®</sup> XPS/XCT transducers use ultrasonic technology to measure level in a wide range of liquids and solids.

#### Benefits

- Integral temperature compensation
- · Low ringing effect reduces blanking distance
- · Optional foam facing for dusty applications
- Self-cleaning and low-maintenance
- · Chemically resistant
- · Hermetically sealed

### Application

The transducers can be fully immersed, are resistant to steam and corrosive chemicals, and can be installed without flanges.

The XPS series offers versions for various measuring ranges up to 40 m (130 ft) and up to a max. temperature of +95 °C (+203 °F).

The XCT series can be used in applications at higher temperatures to measure level up to a distance of 12 m (40 ft) and at a max. temperature of +145  $^\circ C$  (+293  $^\circ F).$ 

During operation, the Echomax transducers emit acoustic pulses in a narrow beam. The level monitor measures the propagation time between pulse emission and its reflection (echo) to calculate the distance.

### Echomax XPS and XCT

Technical specifi	cations					
Input	XPS-10 (standard and F models)	XPS-15 (standard and F models)	XPS-30	XPS-40	XCT-8 (standard and sanitary mod- els)	XCT-12
Measuring range	0.3 10 m (1 33 ft)	Standard: 0.3 15 m (1 50 ft) Flanged: 0.45 15 m (1.5 50 ft)	0.6 30 m (2 100 ft)	0.9 40 m (3 130 ft)	0.6 8 m (2 26 ft)	0.6 12 m (2 40 ft)
Output						
Frequency	44 kHz	44 kHz	30 kHz	22 kHz	44 kHz	44 kHz
Beam angle	12°	6°	6°	6°	12°	6°
Environmental						
Location			Indoors	/outdoors		
Ambient tempera- ture		-40 +95 °C (	(-40 +203 °F)		<u>Standard:</u> -40 +145 °C (-40 +293 °F) <u>Sanitary:</u> -40 +125 °C (-40 +260 °F)	-40 +145 °C (-40 +293 °F)
Pollution degree				4		
Pressure	8 bar g (120 psi g) Flanged: 0.5 bar g (7.25 psi g)	8 bar g (120 psi g) <u>Flanged:</u> 0.5 bar g (7.25 psi g)	0.5 bar g (7.25 psi g) <u>Flanged:</u> 0.5 bar g (7.25 psi g)	0.5 bar g (7.25 psi g)	<u>Standard:</u> 4 bar g (6 -40 +138 °C (-40 <u>Standard:</u> 8 bar g (1 -40 +95 °C (-40 <u>Flanged:</u> 0.5 bar g ( <u>Sanitary</u> : XCT-8: 0.5	+280 °F) 20 psi g): . +203 °F) 7.25 psi g)
Design						
Weight	0.8 kg (1.8 lbs)	1.3 kg (2.8 lbs) Flanged: 2 kg (4.4 lbs)	4.3 kg (9.5 lbs)	8 kg (18 lbs)	0.8 kg (1.7 lbs)	1.3 kg (2.8 lbs)
Power supply		Operation of tra	nsducer only with ap	proved Siemens Mill	tronics controllers	
Material	Standard: PVDF Flanged: PVDF with CPVC flange Option: PTFE face with CPVC flange	Standard: PVDF Flanged: PVDF with CPVC flange Option: PTFE face with CPVC flange	Standard: PVDF Flanged: PVDF with CPVC flange Option: PTFE face with CPVC flange	PVDF	Standard: PVDF Options: DERAKANI with universal PVDF	E <sup>®</sup> flange; PTFE fac flange
Color	Standard: blue <u>F</u> : gray	<u>Standard</u> : blue <u>F</u> : gray	blue	blue	white	
Process connection	Standard: 1" NPT or 1" BSPT <u>F</u> : 1" NPT	Standard: 1" NPT or 1" BSPT <u>F</u> : 1" NPT	1.5" universal thre	ead (NPT or BSPT)	1" NPT or R 1" (BSP	T), EN 10226
Degree of protection	 IP66/68	IP66/68	IP66/68	IP66/68	IP66/68	IP66/68
Cable	2 wire twisted p	air/braided and foil sl	nielded 0.5 mm² (20 Å	AWG) PVC jacket	2 wire twisted pair/b shielded 0.5 mm <sup>2</sup> (2 jacket	
Separation	Max. 365 m (1200 ft	)				
Certificates and approvals	D, Class II Div 1,	Standard: CE <sup>11</sup> , CSA, FM, ATEX II 2GD F: FM Class I, Div 1, Groups A, B, C and D, Class II Div 1, Groups E, F and G, Class III	CE <sup>1)</sup> , CSA, FM, ATEX II 2G 1D	CE <sup>1)</sup> , CSA, FM, ATEX II 2G 1D	Standard: CE <sup>17</sup> , CSA, FM, ATEX II 2G Sanitary: CE, C-TICK, CSA <sub>US/C</sub>	CE <sup>1)</sup> , CSA, FM, ATEX II 2G

1) EMC certificate available on request.

<sup>®</sup> DERAKANE is a registered trademark of Ashland Inc.

### **Echomax XPS and XCT**

Y15

Order No. <sup>C)</sup> 7ML1998-5QM82 <sup>C)</sup> 7ML1998-5HV61

7ML1930-1BJ

7ML1830-1BH

7ML1830-1AQ

7ML1830-1AX

7ML1830-1AU

7ML1830-1GN

7ML1830-1BK 7ML1830-1BL 7ML1830-1BM 7ML1830-1BN 7ML1830-1BP 7ML1830-1BQ

7ML1830-1DS 7ML1830-1DR

Order code

Selection and Ordering data	Order	No.	Selection and Ordering data
Echomax <sup>®</sup> XPS-10 ultrasonic transducer	7 M L	1115-	Further designs
High-frequency ultrasonic transducer designed for a wide variety of liquid and solid applications, for use with approved controllers. Includes integral		0	Please add " <b>-Z</b> " to Order No. and specify Order code(s).
temperature sensor. Measuring range: min. 0.3 m, max.10 m			Acrylic coated, stainless steel tag [13 x 45 mm Stainless steel tag [69 x 50 mm (2.71 x 1.97")]: Measuring-point number/identification
Mounting thread and facing			(max. 16 characters) specify in plain text
1" NPT [(Taper), ANSI/ASME B1.20.1] 1" NPT [(Taper), ANSI/ASME B1.20.1] with foam	0		Operating Instructions
facing <sup>1</sup> )	•		Quick Start guide, multi-language
1" NPT [(Taper), ANSI/ASME B1.20.1] with PTFE facing <sup>2)</sup>	2		Applications Guidelines, multi-language Note: The Applications Guidelines should be orde- red as a separate line item on the order.
R 1" [(BSPT), EN 10226] R 1" [(BSPT), EN 10226] with foam facing <sup>1)</sup> R 1" [(BSPT), EN 10226] with PTFE facing <sup>2)</sup>	3 4 5		This device is shipped with the Siemens Milltronics manual CD containing the complete ATEX Quick Start and Operating Instructions library.
Cable length 5 m (16.40 ft)	в		Accessories
10 m (32.81 ft) 30 m (98.43 ft)	B C E		Tag, stainless steel with hole, 12 x 45 mm (0.47 x 1.77"), one text line for fastening on sen-
50 m (164.04 ft) 100 m (328.08 ft)	F K		sors Submergence shield kit Easy Aimer 2, with ¾" x 1" NPT PVC coupling
Mounting flange None	A		Easy Aimer 2, aluminum with M20 adapter and 1" and $1\%$ " BSPT aluminum couplings
3" ASME, 150 lb, flat faced 4" ASME, 150 lb, flat faced	C D		Easy Aimer 304, with stainless steel coupling Easy Aimer 304, with M20 adapter and 1" and 1½" BSPT 304 SS couplings
6" ASME, 150 lb, flat faced 8" ASME, 150 lb, flat faced	E		Universal box bracket, mounting kit
DN 80, PN 10/16, Type A, flat faced	G		Channel bracket, wall mount
DN 100, PN 10/16, Type A, flat faced	J		Extended channel bracket, wall mount
DN 150, PN 10/16, Type A, flat faced	L		Channel bracket, floor mount Extended channel bracket, floor mount
JIS10K3B Style JIS10K4B Style JIS10K6B Style	M P R		Bridge channel bracket, floor mount (see Mounting Brackets on page 5/190 for more information)
(Note: Flange bolting patterns and facings dimensi- onally correspond to the applicable ASME B16.5 or EN 1092-1, or JIS B 2220 standard.)			1" NPT locknut, plastic 1" BSPT locknut, plastic
<b>Approvals</b> ATEX II 2 GD, FM Class I Div. 2, SAA Class I CSA Class I Div. 1 <sup>3)</sup>		3 4	C) Subject to export regulations AL: N, ECCN: EAR99

1) Not available with flanged versions

Available with flanged versions only
 Valid with mounting thread and facing options 0 to 2 only

C) Subject to export regulations AL: N, ECCN: EAR99

5

5/177 Siemens Fl 01 · 2011

### Echomax XPS and XCT

Selection and Ordering data	С	rder No.
<b>Echomax<sup>®</sup> XPS-10F ultrasonic transducer</b> C) High-frequency ultrasonic transducer designed for a wide variety of liquid and solid applications, for use with approved controllers. Includes integral temperature sensor. Measuring range: min. 0.3 m, max.10 m	-	ML1170-
Mounting thread and facing 1" NPT [(Taper), ANSI/ASME B1.20.1]	1	
Cable length 5 m (16.40 ft) 10 m (32.81 ft) 30 m (98.43 ft) 50 m (164.04 ft) 100 m (328.08 ft)	-	B C D E F
Mounting flange, flush mount	-	
None		A
3" ASME, 150 lb, flat faced		В
4" ASME, 150 lb, flat faced		C
6" ASME, 150 lb, flat faced 8" ASME, 150 lb, flat faced (Note: Flange bolting patterns and facings dimensi- onally correspond to the applicable ASME B16.5, or EN 1092-1, or JIS B 2220 standard.)		E
Approvals FM Class I Div. 1		1

C) Subject to export regulations AL: N, ECCN: EAR99

Selection and Ordering data	Order code
Further designs Please add "-Z" to Order No. and specify Order code(s).	
Acrylic coated, stainless steel tag [13 x 45 mm Stainless steel tag [69 x 50 mm (2.71 x 1.97")]: Measuring-point number/identification (max. 16 characters) specify in plain text	Y15
Operating Instructions	Order No.
Quick Start guide, multi-language C)	7ML1998-1DU01
Applications Guidelines, multi-language C) Note: The Applications Guidelines should be orde- red as a separate line item on the order.	7ML1998-5HV61
This device is shipped with the Siemens Milltronics manual CD containing the complete ATEX Quick Start and Operating Instructions library.	
Accessories	
Tag, stainless steel with hole, 12 x 45 mm (0.47 x 1.77"), one text line for fastening on sensors Submergence shield kit Easy Aimer 2, with ¾" x 1" NPT PVC coupling	7ML1930-1BJ 7ML1830-1BH 7ML1830-1AQ
Easy Aimer 304, with stainless steel coupling Universal box bracket, mounting kit Channel bracket, wall mount	7ML1830-1AU 7ML1830-1BK 7ML1830-1BL
Extended channel bracket, wall mount Channel bracket, floor mount Extended channel bracket, floor mount	7ML1830-1BM 7ML1830-1BN 7ML1830-1BP
Bridge channel bracket, floor mount (see Mounting Brackets on page 5/190 for more information)	7ML1830-1BQ
1" NPT locknut, plastic	7ML1830-1DS

Selection and Ordering data

Further designs

### Echomax XPS and XCT

Order code

Selection and Ordering data	Order No.
Echomax <sup>®</sup> XPS-15 ultrasonic transducer C) High-frequency ultrasonic transducer designed for a wide variety of liquid and solid applications, for use with approved controllers. Includes integral temperature sensor. Measuring range: min. 0.3 m, max. 15 m	7 M L 1 1 1 8
Mounting thread and facing 1" NPT [(Taper), ANSI/ASME B1.20.1] 1" NPT [(Taper), ANSI/ASME B1.20.1] with foam facing <sup>1</sup>	0 1
1" NPT [(Taper), ANSI/ASME B1.20.1] with PTFE facing <sup>2)</sup>	2
R 1" [(BSPT), EN 10226] R 1" [(BSPT), EN 10226] with foam facing <sup>1)</sup> R 1" [(BSPT), EN 10226] with PTFE facing <sup>2)</sup>	3 4 5
Cable length 5 m (16.40 ft) 10 m (32.81 ft) 30 m (98.43 ft)	B C E
50 m (164.04 ft) 100 m (328.08 ft)	F K
Mounting flange None	
6" ASME, 150 lb, flat faced 8" ASME, 150 lb, flat faced	A D E
DN 150, PN 10/16, Type A, flat faced DN 200, PN 10/16, Type A, flat faced	J K
JIS10K 6B JIS10K 8B (Note: Flange bolting patterns and facings dimen- sionally correspond to the applicable ASME B16.5 or EN 1092-1, or JIS B 2220 standard.)	N P
Approvals ATEX II 2GD, FM Class I Div. 2, SAA Class I CSA Class I Div. 1 <sup>3)</sup>	3 4
<ol> <li>Not available with flanged versions</li> <li>Available with flanged versions only</li> <li>Available with mounting options 0 to 2 only</li> </ol>	

C) Subject to export regulations AL: N, ECCN: EAR99

Further designs	
Please add "-Z" to Order No. and specify Order code(s).	
Acrylic coated, stainless steel tag [13 x 45 mm Stainless steel tag [69 x 50 mm (2.71 x 1.97")]: Measuring-point number/identification (max. 16 characters) specify in plain text	Y15
Operating Instructions	Order No.
Quick Start guide, multi-language C	7ML1998-5QM82
Applications Guidelines, multi-language C, Note: The Applications Guidelines should be orde- red as a separate line item on the order.	7ML1998-5HV61
This device is shipped with the Siemens Milltronics manual CD containing the complete ATEX Quick Start and Operating Instructions library.	
Accessories	
Tag, stainless steel with hole, 12 x 45 mm (0.47 x 1.77"), one text line for fastening on sensors Submergence shield kit Universal box bracket, mounting kit	7ML1930-1BJ 7ML1830-1BJ 7ML1830-1BK
Channel bracket, wall mount Extended channel bracket, wall mount Channel bracket, floor mount	7ML1830-1BL 7ML1830-1BM 7ML1830-1BN
Extended channel bracket, floor mount Bridge channel bracket, floor mount (see Mounting Brackets on page 5/190 for more information) 1" NPT locknut, plastic	7ML1830-1BP 7ML1830-1BQ 7ML1830-1DS
1" BSPT locknut, plastic Easy Aimer 2, with ¾" x 1" NPT PVC coupling Easy Aimer 2, aluminum with M20 adapter and 1" and 1½" BSPT aluminum couplings	7ML1830-1DR 7ML1830-1AQ 7ML1830-1AX
Easy Aimer 304 with stainless steel coupling Easy Aimer 304, with M20 adapter and 1" and $1\%$ " BSPT 304 SS couplings	7ML1830-1AU 7ML1830-1GN
C) Subject to expert regulations AL: N. ECCN: EARO	

### Echomax XPS and XCT

Selection and Ordering data	Order No.	
Echomax <sup>®</sup> XPS-15F ultrasonic transducer C) High-frequency ultrasonic transducer designed for	7ML1171-	
a wide variety of liquid and solid applications, for	0	
use with approved controllers. Includes integral temperature sensor.		
Measuring range: min. 0.3 m, max. 15 m		
Mounting thread and facing 1" NPT [(Taper), ANSI/ASME B1.20.1]	1	
Cable length		
5 m (16.40 ft)	В	
10 m (32.81 ft) 30 m (98.43 ft)	C D	
50 m (164.04 ft)	E	
100 m (328.08 ft)	F	
Mounting flange, flush mount		
None 6" ASME, 150 lb, flat faced	A B	
8" ASME, 150 lb, flat faced	c	
(Note: Flange bolting patterns and facings dimensi- onally correspond to the applicable ASME B16.5,		
or EN 1092-1, or JIS B 2220 standard.)		
Approvals FM Class I Div. 1	1	
C) Subject to export regulations AL: N, ECCN: EAR99		
Selection and Ordering data	Order code	
Further designs	Older Code	
Please add "-Z" to Order No. and specify Order code(s).		
Acrylic coated, stainless steel tag [13 x 45 mm	Y15	
Stainless steel tag [69 x 50 mm (2.71 x 1.97")]: Measuring-point number/identification (max. 16 characters) specify in plain text		
Operating Instructions	Order No.	
Quick Start guide, multi-language C)	7ML1998-1DU01	
Applications Guidelines, multi-language C) Note: The Applications Guidelines should be orde- red as a separate line item on the order.	7ML1998-5HV61	
This device is shipped with the Siemens Milltronics manual CD containing the complete ATEX Quick Start and Operating Instructions library.		
Accessories		
Tag, stainless steel with hole, 12 x 45 mm (0.47 x 1.77"), one text line for fastening on sensors	7ML1930-1BJ	
Submergence shield kit	7ML1830-1BJ	
Universal box bracket, mounting kit	7ML1830-1BK	
Channel bracket, wall mount	7ML1830-1BL	
Extended channel bracket, wall mount	7ML1830-1BM	
Channel bracket, floor mount	7ML1830-1BN	
Extended channel bracket, floor mount	7ML1830-1BP	
Bridge channel bracket, floor mount (see Mounting Brackets on page 5/190 for more information)	7ML1830-1BQ	
1" NPT locknut, plastic	7ML1830-1DS	
Easy Aimer 2, with <sup>3</sup> / <sub>4</sub> " x 1" NPT PVC coupling	7ML1830-1AQ	
Easy Aimer 2, with 74 x 1 Min 1 VC coupling Easy Aimer 304 with stainless steel coupling	7ML1830-1AU	
	THE TOOD TAO	
C) Subject to export regulations AL: N, ECCN: EAR99		

Selection and Ordering data	Order No.
<b>Echomax<sup>®</sup> XPS-30 ultrasonic transducer</b> C) High-frequency ultrasonic transducer designed for a wide variety of liquid and solid applications, for use with approved controllers. Includes integral temperature sensor. 1½" universal thread compatible with 1½" NPT and R 1½" [(BSPT), EN 10226] Measuring range: min. 0.6 m (1.97 ft), max. 30 m (98.43 ft)	7 M L 1 1 2 3 -
Mounting thread and facing 1½" universal thread 1½" universal thread, foam facing <sup>1)</sup> 1½" universal thread, PTFE facing <sup>2)</sup>	0 1 2
Cable length 5 m (16.40 ft) 10 m (32.81 ft) 30 m (98.43 ft) 50 m (164.04 ft) 100 m (328.08 ft)	B C E F K
Mounting flange None	A
6" ASME, 150 lb, flat faced 8" ASME, 150 lb, flat faced	DE
DN 150, PN 10/16, Type A, flat faced DN 200, PN 10/16, Type A, flat faced	J K
JIS10K 6B JIS10K 8B (Note: Flange bolting patterns and facings dimensi- onally correspond to the applicable ASME B16.5 or EN 1092-1, or JIS B 2220 standard.)	N P
Approvals ATEX II 2G 1D, FM Class I Div 2, SAA	5
<ol> <li>Not available with flanged versions</li> <li>Available with flanged versions only</li> <li>A value of the state of</li></ol>	
C) Subject to export regulations AL: N, ECCN: EAR99	Order eede
Selection and Ordering data Further designs	Order code
Please add "-Z" to Order No. and specify Order code(s).	
Acrylic coated, stainless steel tag [13 x 45 mm Stainless steel tag [69 x 50 mm (2.71 x 1.97")]: Measuring-point number/identification (max. 16 characters) specify in plain text	Y15
Operating Instructions	Order No.
Quick Start guide, multi-language C)	7 IVIL 1990-5QIVIO2
Applications Guidelines, multi-language C) Note: The Applications Guidelines should be orde- red as a separate line item on the order.	7ML1998-5HV61
This device is shipped with the Siemens Milltronics manual CD containing the complete ATEX Quick Start and Operating Instructions library.	

Accessories

Tag, stainless steel with hole, 12 x 45 mm (0.47 x 1.77"), one text line for fastening on sensors	7ML1930-1BJ
11/2" BSPT locknut, plastic	7ML1830-1DP
Easy Aimer 2, 11/2" NPT galvanized coupling	7ML1830-1AN
Easy Aimer 2, $1\frac{1}{2}$ " NPT with stainless steel coupling	7ML1830-1AT
Easy Aimer 2, aluminum with M20 adapter and 1" and 1½" BSPT aluminum couplings	7ML1830-1AX
Easy Aimer 304, with M20 adapter and 1" and 11/2" BSPT 304 SS couplings	7ML1830-1GN

ver measurement -	
	Echomax XPS and XCT

Selection and Ordering data	Order No.
<b>Echomax<sup>®</sup> XPS-40 ultrasonic transducer</b> C High-frequency ultrasonic transducer designed for a wide variety of liquid and solid applications, for use with approved controllers. Includes integral temperature sensor. 1½" universal thread compatible with 1½" NPT and R 1½" [(BSPT), EN 10226] Measuring range: min. 0.9 m (2.95 ft), max. 40 m (131.23 ft)	) 7ML1127-
Mounting thread and facing1½" universal thread1½" universal thread, foam facing	0
Cable length 5 m (16.40 ft) 10 m (32.81 ft) 30 m (98.43 ft)	B C E
50 m (164.04 ft) 100 m (328.08 ft)	F K
Mounting flange None	Α
Approvals ATEX II 2G 1D, FM Class I Div 2, SAA	5
C) Subject to export regulations AL: N. ECCN: EAR99	

C) Subject to export regulations AL: N, ECCN: EAR99

Selection and Ordering data	Order code
Further designs	
Please add "-Z" to Order No. and specify Order code(s).	
Acrylic coated, stainless steel tag [13 x 45 mm Stainless steel tag [69 x 50 mm (2.71 x 1.97")]: Measuring-point number/identification (max. 16 characters) specify in plain text	Y15
Operating Instructions	Order No.
Quick Start guide, multi-language C)	7ML1998-5QM82
Applications Guidelines, multi-language C) Note: The Applications Guidelines should be orde- red as a separate line item on the order.	7ML1998-5HV61
This device is shipped with the Siemens Milltronics manual CD containing the complete ATEX Quick Start and Operating Instructions library.	
Accessories	
Tag, stainless steel with hole, $12 \times 45 \text{ mm}$ (0.47 x 1.77°), one text line for fastening on sensors	7ML1930-1BJ
11⁄2" BSPT locknut, plastic	7ML1830-1DP
Easy Aimer 2, 11/2" NPT galvanized coupling	7ML1830-1AN
Easy Aimer 2, 11/2" NPT with stainless steel coupling	7ML1830-1AT
Easy Aimer 2, aluminum with M20 adapter and 1" and 1½" BSPT aluminum couplings	7ML1830-1AX
Easy Aimer 304, with M20 adapter and 1" and 1½" BSPT 304 SS couplings	7ML1830-1GN

### Echomax XPS and XCT

5

Selection and Ordering data	Order No.
Echomax <sup>®</sup> XCT-8 ultrasonic transducer C) High-frequency ultrasonic transducer designed for a wide variety of liquid and solid applications, for use with approved controllers. Includes integral temperature sensor. Ambient temperatures up to +145 °C (+293 °F) Measuring range: min. 0.6 m (2 ft), max. 8 m (26 ft)	7 M L 1 1 3 2 -
Mounting thread and facing 1" NPT [(Taper), ANSI/ASME B1.20.1] 1" NPT [(Taper), ANSI/ASME B1.20.1], PTFE facing <sup>1)</sup> R 1" [(BSPT), EN 10226] R 1" [(BSPT), EN 10226], PTFE facing <sup>1)</sup>	0 1 2 3
Cable length 1 m (3.28 ft) 5 m (16.40 ft) 10 m (32.81 ft) 30 m (98.43 ft) 50 m (164.04 ft) 100 m (328.08 ft)	A B C E F K
Mounting flange None 3" ASME, 150 lb, flat faced 4" ASME, 150 lb, flat faced 6" ASME, 150 lb, flat faced DN 80, PN 10/16, Type A, flat faced DN 100, PN 10/16, Type A, flat faced DN 150, PN 10/16, Type A, flat faced JIS10K 3B JIS10K 4B JIS10K 6B (Note: Flange bolting patterns and facings dimensi- onally correspond to the applicable ASME B16.5 or EN 1092-1 or JIS B 2220 standard.) 3" universal <sup>2)</sup> 4" universal <sup>3)</sup> 6" universal <sup>4)</sup>	A C D E G J L M P R S T U V
Approvals ATEX II 2G, FM Class I, Div. 2, SAA CSA Class I Div. 1, available with mounting thread and facing option 0 CE, C-TICK, CSA <sub>US/C</sub>	4 5 7

<sup>1)</sup> Available with flange versions S to V only

<sup>2)</sup> Universal fits 3" ASME, DN 80, JIS 10K3B style
 <sup>3)</sup> Universal fits 4" ASME, DN 100, JIS 10K4B style
 <sup>4)</sup> Universal fits 6" ASME, DN 150, JIS 10K6B style

<sup>5)</sup> Available with Mounting thread and facing options 1 and 3, and approval option 7 only

C) Subject to export regulations AL: N, ECCN: EAR99

Selection and Ordering data	Order code
Further designs Please add "-Z" to Order No. and specify Order code(s).	
Acrylic coated, stainless steel tag [13 x 45 mm Stainless steel tag [69 x 50 mm (2.71 x 1.97")]: Measuring-point number/identification (max. 16 characters) specify in plain text	Y15
Operating Instructions	Order No.
Quick start manual, multi-language C)	7ML1998-5QM82
XCT-8 with Sanitary Flange, multi-language C) Note: This manual should be ordered as a separate line item with Mounting Option V.	7ML1998-5HX62
Applications Guidelines, multi-language C) Note: The Applications Guidelines should be orde- red as a separate line item on the order.	7ML1998-5HV61
This device is shipped with the Siemens Milltronics manual CD containing the complete ATEX Quick Start and Operating Instructions library.	
Accessories	
Tag, stainless steel with hole, 12 x 45 mm (0.47 x 1.77"), one text line for fastening on sensors	7ML1930-1BJ
Submersible hood Universal box bracket, mounting kit	7ML1830-1BH 7ML1830-1BK
Channel bracket, wall mount Extended channel bracket, wall mount Channel bracket, floor mount	7ML1830-1BL 7ML1830-1BM 7ML1830-1BN
Extended channel bracket, floor mount Bridge channel bracket, floor mount (see Mounting Brackets on page 5/190 for more information)	7ML1830-1BP 7ML1830-1BQ
1" NPT locknut, plastic	7ML1830-1DS
1" BSPT locknut, plastic	7ML1830-1DR
Easy Aimer 304 with stainless steel coupling Easy Aimer, aluminum, with M20 adapter and 34 to 1" and 11/2" BSPT couplings	7ML1830-1AU 7ML1830-1AX
Easy Aimer 304, with M20 adapter and 1" and 1½" BSPT 304 SS couplings Sanitary, 4" mounting clamp	7ML1830-1GN 7ML1830-1BR
	7ML1830-1BR 7ML1830-1KC

C) Subject to export regulations AL: N, ECCN: EAR99

### Echomax XPS and XCT

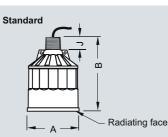
Selection and Ordering data	Order No	).	Selection and Ordering data	Order code
<b>Echomax® XCT-12 ultrasonic transducer</b> High-frequency ultrasonic transducer designed for a wide variety of liquid and solid applications, for use with approved controllers. Includes integral	C) 7 ML 1 1 3	36-	<i>Further designs</i> Please add "- <b>Z</b> " to Order No. and specify Order code(s).	
temperature sensor. Ambient temperatures up to +145 °C (+293 °F) Measuring range: min. 0.6 m (2 ft), max.12 m (40 ft)	t) Stainless Measuring		Acrylic coated, stainless steel tag [13 x 45 mm Stainless steel tag [69 x 50 mm (2.71 x 1.97")]: Measuring-point number/identification (max. 16 characters) specify in plain text	Y15
Mounting thread and facing			Operating Instructions	Order No.
1" NPT [(Taper), ANSI/ASME B1.20.1] 1" NPT [(Taper), ANSI/ASME B1.20.1], PTFE facing,	0		1 0	7ML1998-5QM82
available for flange options U only <sup>1)</sup>			, , , , , , , , , , , , , , , , , , , ,	7ML1998-5HV61
R 1" [(BSPT), EN 10226] R 1" [(BSPT), EN 10226], PTFE facing,	2 3		Note: The Applications Guidelines should be ordered as a separate line item on the order.	
available for flange options U only <sup>1)</sup>	_		This device is shipped with the Siemens Milltronics manual CD containing the complete ATEX Quick Start	
Cable length 1 m (3.28 ft)	Α		and Operating Instructions library.	
5 m (16.40 ft)	B		Accessories	
10 m (32.81 ft) 30 m (98.43 ft)	C E		Tag, stainless steel with hole, 12 x 45 mm (0.47 x 1.77"), one text line for fastening on sensors	7ML1930-1BJ
50 m (164.04 ft)	F		Submergence shield kit	7ML1830-1BJ
100 m (328.08 ft)	к		Universal box bracket, mounting kit	7ML1830-1BK
Mounting flange			Channel bracket, wall mount	7ML1830-1BL
	A		Extended channel bracket, wall mount	7ML1830-1BM
6" ASME, 150 lb, flat faced 8" ASME, 150 lb, flat faced	DE		Channel bracket, floor mount	7ML1830-1BN
DN 150, PN 10/16, Type A, flat faced	J		Extended channel bracket, floor mount	7ML1830-1BP
DN 200, PN 10/16, Type A, flat faced	ĸ			7ML1830-1BQ
JIS10K 6B	N		(see Mounting Brackets on page 5/190 for more information)	
JIS10K 8B (Note: Flange bolting patterns and facings dimensi-	Р		1" NPT locknut, plastic	7ML1830-1DS
onally correspond to the applicable ASME B16.5 or			1" BSPT locknut, plastic	7ML1830-1DR
EN 1092-1 or JIS B 2220 standard.)			Easy Aimer 304 with stainless steel coupling	7ML1830-1AU
6" universal for 6" ASME, DN 150 or JIS 10K6B style	U		Easy Aimer 2, aluminum with M20 adapter and 1"	7ML1830-1AX
			and 1½" BSPT aluminum couplings	
ATEX II 2G, FM Class I, Div. 2, SAA CSA Class I, Div. 1, available with mounting thread and facing option 0 only	ounting thread 4		Easy Aimer 304, with M20 adapter and 1" and 1½" BSPT 304 SS couplings	7ML1830-1GN
			C) Subject to export regulations AL: N, ECCN: EAR99	

1) Available with universal flanges only

C) Subject to export regulations AL: N, ECCN: EAR99

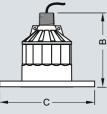
### Echomax XPS and XCT

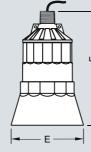
### Dimensional drawings



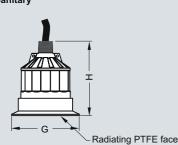
Bonded flange

Submergence shield





Sanitary





XPS and XCT ultrasonic transducer

Version				
Dimension	XPS-10	XPS-15	XPS-30	XPS-40
Α	88 mm (3.464")	121 mm (4.764")	175 mm (6.890")	206 mm (8.110")
В	122 mm (4.803")	132 mm (5.197")	198 mm (7.795")	229 mm (9.016")
С	Accordin	g to ASME, DI	N and JIS	n/a
E	124 mm (4.882")	158 mm (6.220")	n/a	n/a
F	152 mm (5.984")	198 mm (7.795")	n/a	n/a
J	28 mm (1.1")	28 mm (1.1")	28 mm (1.1")	28 mm (1.1")

#### Version

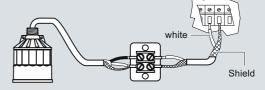
Version			
Dimension	XCT-8	XCT-12	
Α	88 mm (3.464")	121 mm (4.764")	
В	122 mm (4.803")	132 mm (5.197")	
С	According to ASME, DIN and JIS		
E	n/a	n/a	
F	n/a	n/a	
G	Sanitary version: 119 mm (4.68")	n/a	
н	Sanitary version: 122 mm (4.8")	n/a	
J	28 mm (1.1")	28 mm (1.1")	



Direct Connection



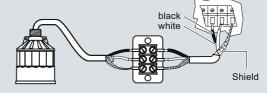
**Coaxial Connection** 



3 Terminal Direct\*



3 Terminal Extension\*



\* For SITRANS LUC500, MultiRanger 100/200, HydroRanger 200

#### Mounting

Make particularly sure that the radiating face of the transducer is protected from damage. Mount the transducer so that it is above the maximum material level by at least the blanking value. On liquid applications, the transducer must be mounted so that the axis of transmission is perpendicular to the liquid surface. On solids applications, a Milltronics Easy Aimer should be used to facilitate aiming the transducer. Consider the optional temperature sensor when mounting the transducer.

### Interconnection

Do not route cable openly or near high voltage or current runs, contactors and SCR control drives. For optimum isolation against electrical noise, run cable separately in a grounded metal conduit. Seal all thread connections to prevent ingress of moisture.

XPS and XCT ultrasonic transducer connections