CONTROLS (UK) LTD



Fine Controls have been supplying process controls & instrumentation equipment since 1994, & now serves an ever expanding customer base, both in the UK & globally.

We offer a full range of valve & instrumentation products & services, with our product rangerepresenting leading technologies & brands:

Flow: Flow Meters & Transmitters, Flow Switches, Flow Control Valves & Batch Control Systems

Temperature: Temperature Probes & Thermowells, Temperature ransmitters, Temperature Regulators & Temperature Displays

Level: Level Transmitters & Switches

Pressure: Pressure Gauges & Transmitters, Precision & High Pressure Regulators & I-P Converters, Volume boosters.

Precision Pneumatics: Pressure Regulators, I-P Converters, Volume Boosters, Vacuum Regulators

Valves: Solenoid & Pneumatic Valves, Control Valves & Positioners, Actuated Ball, Globe or Diaphragm Valves & Isolation Valves

Services: Repair, Calibration, Panel Build, System Design & Commissioning





burkert















Honeywell











Fine Controls (UK) LTD, Bassendale Road, Croft Business Park, Bromborough, Wirral, CH62 3QL UK
Tel: 0151 343 9966
Email: sales@finecontrols.com



J Z Z

Level Measurement

Continuous level measurement - Ultrasonic transmitters

The Probe

Overview



The Probe is a short-range integrated ultrasonic level transmitter, ideal for liquids and slurries in open or closed vessels.

Benefits

- Easy to install, program and maintain
- · Accurate and reliable
- Sanitary models available
- Patented Sonic Intelligence® echo processing
- Integral temperature compensation

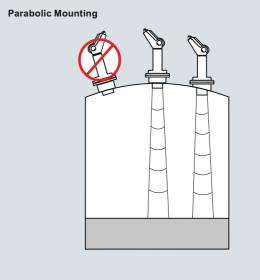
Application

The transducer is available in PVDF copolymer, making the device suitable for use in a wide variety of applications. The Probe is easy to install and maintain, and can be quickly removed for cleaning as required by the food, beverage and pharmaceutical industries

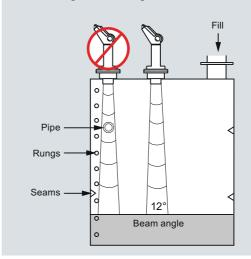
The reliability of the level data is based on the Sonic Intelligence echo processing algorithms. A filter discriminates between the true echo and false echoes from acoustic or electrical noises and agitator blades in motion. The ultrasonic pulse propagation time to the material and back is temperature-compensated and converted into distance for display, analog output and relay actuation.

 Key Applications: chemical storage vessels, filter beds, mud pits, liquid storage vessels, food applications

Configuration



Flat Mounting and Beam Angle



The Probe mounting

Level Measurement Continuous level measurement - Ultrasonic transmitters

The Probe

	Two-wire version	Three-wire version
Made of energics	(standard)	
Mode of operation	Ultrasonic level mea-	I Iltragania laval mag
Measuring principle	surement	Ultrasonic level mea- surement
Input		
Measuring range	0.25 5 m (0.8 16.4 ft)	0.25 5 m (0.8 16.4 ft)
Output		
mA	4 20 mA	4 20 mA
• Span	Proportional/ inversely proportional	Proportional/ inversely proportional
• Max. load	600 Ω in the loop at 24 V DC	750 Ω at 24 V DC
Relay	No	For level alarm or fau
Power supply		
Supply voltage	12 28 V DC, 0.1 A surge	18 30 V DC, max. 0.2 A
Max. power consumption	0.75 W (25 mA at 24 V DC)	5 W (200 mA at 24 V DC)
Certificates and approvals	CE, C-TICK, CSA _{US/C}	CE, C-TICK, CSA _{US/C} FM
Accuracy		
Error in measurement	0.25 % of measuring range (in air)	
Resolution	3 mm (0.125")	
Temperature compensation	Built in	
Echo processing	Sonic Intelligence	
Rated operation conditions		
Beam angle	12°	
Ambient temperature		
Standard	-40 +60 °C (-40 +140 °F)	
Metallic mounting	-20 +60 °C (-4 +140 °F)	
Max. static operating pressure	Normal atmospheric pressure	
Degree of protection	IP65	
Design Design		
Weight		
Without flange adapter	1.5 kg (3.3 lbs)	
With flange adapter	1.7 kg (3.7 lbs)	
Material	1.7 kg (0.7 lbs)	
Electronics enclo- sure	PVC	
Transducer	PVDF copolymer	
Degree of protection	IP65	
Process connection	11705 2" NPT	
1 100000 CONTINUEDITOR	[(Taper), ANSI,	/ASME B1.20.1]
		EN 10226] or
	G 2" [(BSPP)	EN ISO 228-1]
	G Z [(BB11);	
Flange adapter	3" Uni (fits DN 65, PN	iversal, 10 and 3" ASME) Initary

Selection and Ordering data	Order No.
The Probe	C) 7ML1201-
Short-range integrated ultrasonic level transmitter, ideal for liquids and slurries in open or closed vessels	0 0
Measuring range 5 m (16.40 ft)	1
Transducer/Process connection	
PVDF copolymer, 2" NPT [(Taper), ANSI/ASME B1.20.1]	E
PVDF copolymer, R 2" [(BSPT), EN 10226]	F
PVDF copolymer, G 2" [(BSPP), EN ISO 228-1] PVDF copolymer, 4" Sanitary mounting	G J
Model/Approval	
3 Wire, 24 V DC, CE, C-TICK, CSA, FM 2 Wire, 24 V DC, CE, C-TICK, CSA	E F
	0.1
Selection and Ordering data	Order code

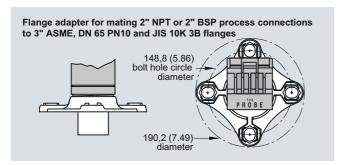
Selection and Ordering data	Order code
Further designs	
Please add "-Z" to Order No. and specify Order code(s).	
Acrylic coated, stainless steel tag [13 x 45 mm (0.5 x 1.75")]: Measuring-point number/identification (max. 20 characters) specify in plain text	Y17
Additional Operating Instructions	Order No.
3 Wire, 24 V model, Multi-language manual	7ML1998-5GD62
2 Wire model, Multi-language manual	7ML1998-5GC63
Accessories	
Universal Box Bracket Mounting kit	7ML1830-1BK
Sanitary 4" mounting clamp	7ML1830-1BR
Power Supply, 24 V DC, 200 mA for 2 probes (105 125 V AC input)	7ML1930-1AA
Power Supply, 24 V DC, 100 mA for 1 probe (105 125 V AC input)	7ML1930-1AB
3" ASME, DN 65 PN 10, JIS 10K 3B ETFE Flange adapter for 2" NPT	7ML1830-1BT
3" ASME, DN 65 PN 10, JIS 10K 3B ETFE Flange adapter for 2" BSPT	7ML1830-1BU
2" NPT locknut, plastic	7ML1830-1DT
2" BSPT locknut, plastic	7ML1830-1DQ
Plastic M20 cable gland with metal locknut	7ML1930-1DB
SITRANS RD100 Remote display - see Chapter 8	
SITRANS RD200 Remote display - see Chapter 8	
SITRANS RD500 Remote display - see Chapter 8	
C) Subject to export regulations AL: N, ECCN: EAR99	

Level Measurement

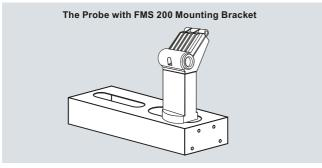
Continuous level measurement - Ultrasonic transmitters

The Probe

Options

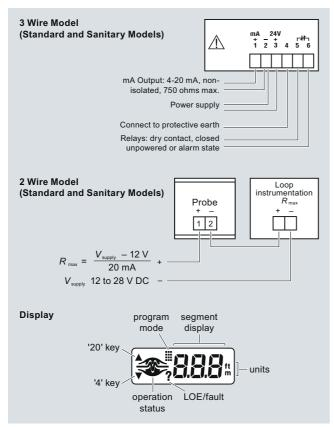


The Probe Optional Flange Adapter, dimensions in mm (inch)



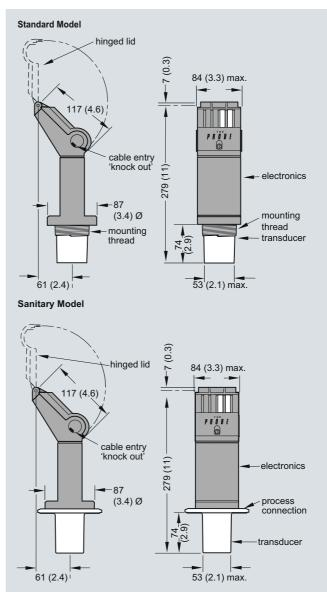
The Probe with Optional Mounting Bracket

Schematics



The Probe connections

Dimensional drawings



The Probe, dimensions in mm (inch)