



burkert









A rotork Brand

Fine Controls have been supplying process controls & instrumentation equipment since 1994, & now serves an ever expanding customer base, both in the UK & globally.

We offer a full range of valve & instrumentation products & services, with our product rangerepresenting leading technologies & brands:

Flow: Flow Meters & Transmitters, Flow Switches, Flow Control Valves & Batch Control Systems

Temperature: Temperature Probes & Thermowells, Temperature ransmitters, Temperature Regulators & Temperature Displays

Level: Level Transmitters & Switches

Pressure: Pressure Gauges & Transmitters, Precision & High Pressure Regulators & I-P Converters, Volume boosters.

Precision Pneumatics: Pressure Regulators, I-P Converters, Volume Boosters, Vacuum Regulators

Valves: Solenoid & Pneumatic Valves, Control Valves & Positioners, Actuated Ball, Globe or Diaphragm Valves & Isolation Valves

Services: Repair, Calibration, Panel Build, System Design & Commissioning



A rotorik Brand



Honeywell



Baumer Group









Fine Controls (UK) LTD, Bassendale Road, Croft Business Park, Bromborough, Wirral, CH62 3QL UK Tel: 0151 343 9966 Email: sales@finecontrols.com

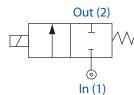


68 Series 2/2 Normally Closed



Features & Benefits

- Controls Cryogenic Media down to -196°C
- Degreased and Individually Packaged for Cryogenic Service
- Larger Porting for High Kv
- Teflon[®] PTFE Seals
- Choice of Brass or Stainless Steel Valve Body



Features

•

Electrical Characteristics

Coil Voltage DC (=):	12v, 24v, 110v		
Coil Voltage AC 50Hz (~):	24v, 110v, 120v, 230v		
Coil Voltage AC 60Hz (~):	24v, 110v, 120v, 220v		
Voltage tolerance:	+10% or -10%		
Duty Cycle:	100% ED		
Protection Class (Std):	IP65 (BS EN 60529) (plug supplied as standard)		
Electrical Connection (Std):	PG9 Din Connector DIN 43650/ISO 4400 (EN 175301-803) Form 'A'		
Coil Insulation:	Class H (BS EN 60085) 180°C		
Power Rating:	14.5 watts, 19VA		

Specifications

Function:	Normally Closed, Energise to open		
Special Feature:	Oxygen Degreased and Individually packed for use on liquids down to -196°C		
Ambient Temperature:	-10°C to +50°C		
Maximum Viscosity:	65cSt		
Body Material (Std):	Brass		
Flange Tube:	Stainless Steel 303		
Plunger and Top Stop:	Stainless Steel 430FR		
Springs:	Stainless Steel 302		
Seal Material (Std):	PTFE (Teflon)		
Connection Type (Std):	BS21		
Seal Material (Std):	PTFE (Teflon)		

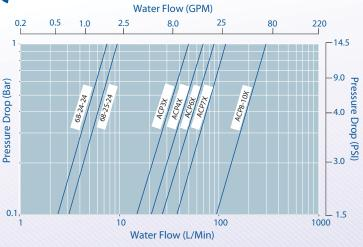


D

Note: Leak past seat less 100cc/min

OPD (Bar) P.Max Orifice Pipe Size AC Voltages DC Voltages Κv Bar mm Cat No. 68-24-24 1/4" 0 - 8.0 0.43 0-6 50 4.50 0 - 6 68-25-24 1/4" 0.52 0 - 8.6 50 6.00 68ACP3X 3/8" 3.0 0.3 - 8.6 0.3 - 6 50 16.00 68ACP4X 1/2" 4.2 0.3 - 8.6 0.3 - 6 50 16.00 3/4" 68ACP6X 5.4 0.3 - 8.6 0.3 - 6 50 16.00 1" 7.1 0.3 - 8.6 0.3 - 6 50 25.00 68ACP7X 11⁄4" 0.3 - 8.6 0.3 - 6 50 68ACP8X 18 32.00 11⁄2" 0.3 - 6 32.00 18 0.3 - 8.6 50 68ACP9X 0.3 - 6 50 32.00 2 18 0.3 - 8.6 68ACP10X

Kv = Flow (M³/hr) of water @ 1bar pressure drop Flow Data



How to use the Flow Chart

1. Select the required flow.

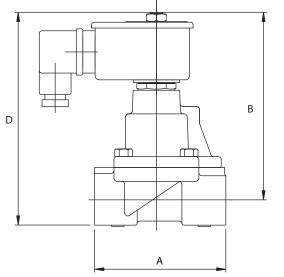
- 2. Note the corresponding orifices/model and pressure drop.
- 3. Using orifices/model, (refer to the Features panel) for technical information

7.1

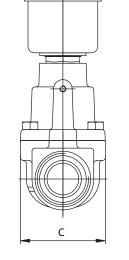




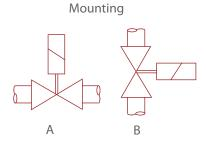
68 Series 2/2 Normally Closed



0



ഷ്ഥ

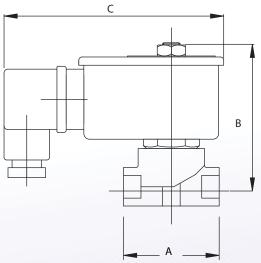


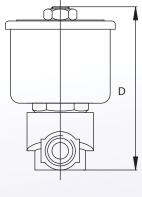


Size	А	В	С	D	Weight (Kg)
3/8" - 1/2"	85	105	105*	122	1.20
3/4" - 1″	85	135	105*	155	1.20 - 2.30
1¼ - 1½″	117	133	82.5	209	3.10
2″	146	145	103	209	5.20

*Dimension Including Din Plug

Dimensions given in mm







Size	А	В	С	D	Weight (Kg)
1/8″	44	70	105	78	0.35
1/4″	44	70	105	78	0.35

Dimensions given in mm

LED power indicator option Mounting bracket option ANSI and PN flange options



